Environmental Product Declaration according to ISO 14025 and EN 15804



This declaration is for: Coir mat, PVC backing

Provided by: Rinos BV





program operator
Stichting MRPI®
publisher
Stichting MRPI®
www.mrpi.nl

MRPI® registration
1.1.00329.2022
date of first issue
21-07-2022
date of this issue
21-07-2022
expiry date
21-07-2027









COMPANY INFORMATION



Rinos BV
Klaas Fuitestraat 12
8281 BZ
Genemuiden
0031 38 385 35 00
customerservice@rinos.com
www.rinos.com



1.1.00329.2022

DATE OF ISSUE 21-07-2022

EXPIRY DATE

21-07-2027



PRODUCT

Coir mat, PVC backing

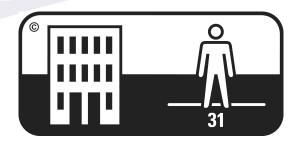
DECLARED UNIT/FUNCTIONAL UNIT

1 m²



This EPD represents an average Coir mat, designed to absorb dirt and moisture at the entrances of buildings. It is made from the outer bark of coconuts and backed with an impermeable coating of PVC compound.

VISUAL PRODUCT





MORE INFORMATION

www.rinos.com

SCOPE OF DECLARATION

This MRPI®-EPD certificate is verified by Niels Jonkers, Pluksus.

The LCA study has been done by **Bob Roijen**, **SGS INTRON**.

The certificate is based on an LCA-dossier according to ISO14025 and EN15804+A1. It is verified according to the 'MRPI®-EPD verification protocol November 2020.v4.0'. EPDs of construction products may not be comparable if they do not comply with EN15804+A1. Declaration of SVHC that are listed on the 'Candidate List of Substances of Very High Concern for authorisation' when content exceeds the limits for registration with ECHA.




PROGRAM OPERATOR

Stichting MRPI® Kingsfordweg 151 1043GR Amsterdam



ir. J-P den Hollander, Managing director MRPI®









Floor mats are a special category of floor covering that have the specific function of absorbing and storing adhering dirt and moisture from shoe soles at the entrance of a building. The materials and construction of this type of floor covering are optimized to withstand high mechanical stress, to retain dirt and to be easy to clean with a vacuum cleaner. The back of this floor covering is impermeable to moisture to protect the underlying floor.

The use of floor mats reduces cleaning costs in a building, contributes to safety by reducing the risk of slipping on a wet floor and improves the visual presentation of the room by hiding the dirt.

Product characteristics

Description	Dimension
Product thickness	17 mm
Wear layer / surface layer thickness	14 mm
Product weight	5,5 kg/m2

COMPONENT >1% of total mass	[kg / m2]			
Coir	2.5			
Backing PVC (including the following materials):	3			
- Plasticizer: DOTP (non ortho phtalate)	-			
- Filler (chalk)	-			
- Flame retardant	-			
- Other constituents	-			
Packaging (LDPE foil)	0.017			
Total (excl. packaging)	5.5			

(*) > 1% of total mass

SCOPE AND TYPE

The EPD follows the European standard EN 15804:2012+A1:2013 en., Sustainability of construction works – Environmental product declarations – Core rules for the product category of construction products.

The EPD also meets the criteria in PCR document: NBN EN 16810:2017.

Some scenario's and default values have been adopted from "Bepalingsmethode Milieuprestatie Bouwwerken".

This means that the underlying standards ISO 14040:2006/AMD 1:2020 "Environmental management – Life cycle analysis – Principles and framework" and ISO 14044:20065/AMD 2:2020 "Environmental management. Life cycle assessment – Requirements and Guidelines" have been followed.

These standards are also based on ISO 21930:2017 "Sustainability in building construction – Environmental declaration of building products" and ISO 14025:2006 "Environmental labels and declarations – Type III environmental declarations".







VERIFICE Calculations were made using Simapro and Ecoinvent v3.6 software.

PROD	UCT ST	AGE		RUCTION CESS			US	SE ST	TAGE			END OF LIFE STAGE			Ē	BENEFITS AND LOADS BEYOND THE
			ST	AGE												SYSTEM BOUNDARIES
Raw material supply	Transport	Manufacturing	Transport gate to site	Assembly	Use	Maintenance	Repair	Replacement	Refurbishment	Operational energy use	Operational water use	De-construction demolition	Transport	Waste processing	Disposal	Recovery- Recycling- potential
A1	A2	А3	A4	A5	B1	B2	В3	B4	B5	B6	B7	C1	C2	C3	C4	D
Х	Х	X	×	Х	Х	ND	ND	ND	ND	ND	ND	Х	Х	Х	Х	Х

X = Modules Assessed

ND = Not Declared







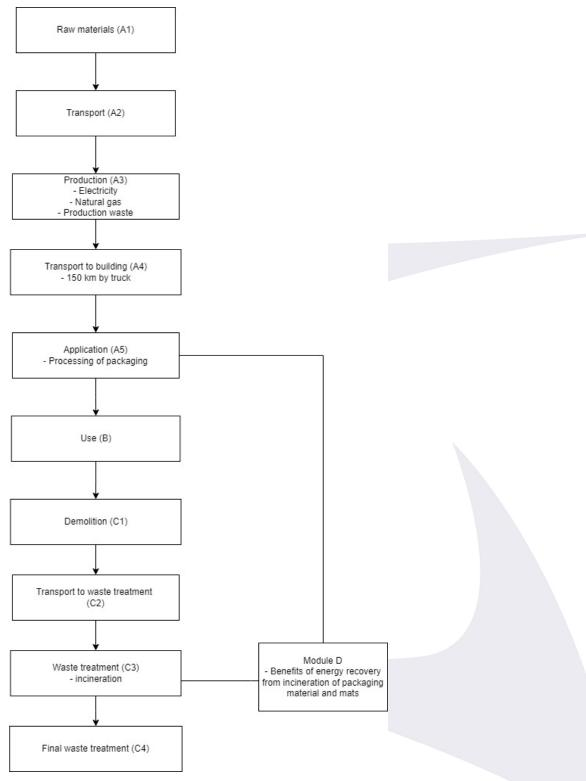


Figure: LCA process diagram according to EN 15804 (7.2.1)



The product in this EPD is produced at the production location of Rinos in Genemuiden (NL).







ENVIRONMENTAL IMPACT per functional unit or declared unit (indicators A1)

	UNIT	A1	A2	А3	A1-A3	A4	A5	B1	C1	C2	C3	C4	D
ADPE	kg Sb eq.	1.06	1.22	3.30	1.22	2.80	1.31	3.77	0.00	1.87	2.95	0.00	-1.12
ADPE	kg Sb eq.	E-4	E-5	E-6	E-4	E-6	E-8	E-7	0.00	E-6	E-5	0.00	E-6
ADPF	MJ	1.60	1.12	3.65	1.75	1.66	7.93	1.23	0.00	1.11	1.65	0.00	-2.94
ADFF	IVIJ	E+2	E+1	E+0	E+2	E+0	E-3	E+0	0.00	E+0	E+1	0.00	E+1
GWP	kg CO2 eq.	7.60	8.01	4.66	8.87	1.07	5.06	9.24	0.00	7.15	4.49	0.00	-1.75
GWP	kg CO2 eq.	E+0	E-1	E-1	E+0	E-1	E-2	E-2	0.00	E-2	E+0	0.00	E+0
ODP	kg CFC11 eq.	1.81	1.36	2.93	1.98	1.99	7.94	4.56	0.00	1.33	7.20	0.00	-2.11
ODP	kg CFCTT eq.	E-6	E-7	E-8	E-6	E-8	E-11	E-9	0.00	E-8	E-7	0.00	E-7
POCP	ka athana aa	3.65	8.02	6.31	4.52	6.44	2.85	1.38	4.29	4.29	5.06	0.00	-3.85
POCP	kg ethene eq.	E-3	E-4	E-5	E-3	E-5	E-7	E-5	0.00	E-5	E-4	0.00	E-4
AP	kg 502 og	2.74	1.31	4.85	4.10	4.62	5.53	1.73	0.00	3.08	6.68	0.00	-2.02
AP	kg SO2 eq.	E-2	E-2	E-4	E-2	E-4	E-6	E-4	0.00	E-4	E-3	0.00	E-3
EP	1. (204)	3.26	1.59	8.51	4.93	9.22	2.06	3.56	0.00 6.15 E-5	9.84	0.00	-4.66	
EP	kg (PO4)3- eq.	E-3	E-3	E-5	E-3	E-5	E-6	E-5		E-5	E-4	0.00	E-4

ADPE = Abiotic Depletion Potential for non-fossil resources

ADPF = Abiotic Depletion Potential for fossil resources

GWP = Global Warming Potential

ODP = Depletion potential of the stratospheric ozone layer

POCP = Formation potential of tropospheric ozone photochemical oxidants

AP = Acidification Potential of land and water

EP = Eutrophication Potential







RESOURCE USE per functional unit or declared unit (A1 / A2)

	UNIT	A1	A2	А3	A1-A3	A4	A5	В1	C1	C2	СЗ	C4	D
PERE	MJ	6.28 E+0	1.22 E-1	2.10 E+0	8.49 E+0	2.38 E-2	1.43 E-4	1.32 E-1	0.00	1.59 E-2	1.77 E+0	0.00	-1.17 E+1
PERM	MJ	0.00	0.00	0.00	0.00	0.00	0.00	0.00	0.00	0.00	0.00	0.00	0.00
PERT	MJ	6.28 E+0	1.22 E-1	2.10 E+0	8.49 E+0	2.38 E-2	1.43 E-4	1.32 E-1	0.00	1.59 E-2	1.77 E+0	0.00	-1.17 E+1
PENRE	MJ	1.51 E+2	1.19 E+1	4.02 E+0	1.67 E+2	1.76 E+0	8.54 E-3	1.31 E+0	0.00	1.18 E+0	1.75 E+1	0.00	-3.26 E+1
PENRM	MJ	2.20 E+1	0.00	0.00	2.20 E+1	0.00	0.00	0.00	0.00	0.00	0.00	0.00	0.00
PENRT	MJ	1.73 E+2	1.19 E+1	4.02 E+0	1.89 E+2	1.76 E+0	8.54 E-3	1.31 E+0	0.00	1.18 E+0	1.75 E+1	0.00	-3.26 E+1
SM	MJ	2.67 E+0	0.00	0.00	2.67 E+0	0.00	0.00	0.00	0.00	0.00	0.00	0.00	0.00
RSF	MJ	0.00	0.00	0.00	0.00	0.00	0.00	0.00	0.00	0.00	0.00	0.00	0.00
NRSF	MJ	0.00	0.00	0.00	0.00	0.00	0.00	0.00	0.00	0.00	0.00	0.00	0.00
FW	m3	7.96 E-2	9.49 E-4	1.09 E-3	8.17 E-2	1.88 E-4	4.95 E-6	7.52 E-4	0.00	1.25 E-4	3.29 E-2	0.00	-1.81 E-3

PERE = Use of renewable energy excluding renewable primary energy resources

PERM = Use of renewable energy resources used as raw materials

PERT = Total use of renewable primary energy resources

PENRE = Use of non-renewable primary energy resources excluding non-renewable energy resources used as raw materials

PENRM = Use of non-renewable primary energy resources used as raw materials

PENRT = Total use of non-renewable primary energy resources

SM = Use of secondary materials

RSF = Use of renewable secondary fuels

NRSF = Use of non renewable secondary fuels

FW = Use of net fresh water

OUTPUT FLOWS AND WASTE CATEGORIES per functional unit or declared unit (A1 / A2)

	UNIT	A1	A2	А3	A1-A3	A4	A5	B1	C1	C2	C 3	C4	D	
HWD	kg	2.68	1.93	1.38	2.72	4.25	5.90	9.46	0.00	2.83	2.73	0.00	-3.84	
ПОО	kg	E-3	E-5	E-5	E-3	E-6	E-8	E-7	0.00	E-6	E-5	0.00	E-5	
NHWD	kg	5.24	3.34	4.41	1.30	1.03	6.75	3.62	0.00	6.86	3.98	0.00	-3.25	
NIIVD	, kg	E-1	E-1	E-1	E+0	E-1	E-4	E-3	0.00	E-2	E-1	0.00	E-2	
RWD	kg	1.98	7.69	4.51	2.80	1.13	3.20	2.54	0.00	7.53	6.00	0.00	-1.72	
INVID	kg	E-4	E-5	E-6	E-4	E-5	E-8	E-6	0.00	E-6	E-5	0.00	E-5	
CRU	kg	0.00	0.00	0.00	0.00	0.00	0.00	0.00	0.00	0.00	0.00	0.00	0.00	
MFR	lea.	0.00	0.00	2.93	2.93	0.00	0.00	0.00	0.00	0.00	0.00	0.00	0.00	
IVIFK	kg	0.00	0.00	E-3	E-3	0.00	0.00	0.00	0.00	0.00	0.00	0.00	0.00	
MER	kg	0.00	0.00	0.00	0.00	0.00	0.00	0.00	0.00	0.00	0.00	0.00	0.00	
EEE	MJ	0.00	0.00	0.00	0.00	0.00	1.27	0.00	0.00	0.00	9.16	0.00	0.00	
	IVIJ	0.00	0.00	0.00	0.00	0.00	E-1	0.00	0.00	0.00	E+0	0.00	0.00	
ETE	MJ	0.00	0.00	0.00	0.00	0.00	2.19	0.00	0.00	0.00	1.58	0.00	0.00	
- ' ' -	IVIO	0.00	0.00	0.00	0.00	0.00	E-1	0.00	0.00	0.00	0.00	E+1	0.00	0.00

HWD = Hazardous Waste Disposed

RWD = Radioactive Waste Disposed

MFR = Materials for recycling

EEE = Exported Electrical Energy

NHWD = Non Hazardous Waste Disposed

CRU = Components for reuse

MER = Materials for energy recovery

ETE = Exported Thermal Energy









CALCULATION RULES

Process data on the production of the mats are based on a full production year: 2020. No materials have been excluded, the cut-off rue is well below 1%.



SCENARIOS AND ADDITIONAL TECHNICAL INFORMATION

The mats are made of coconut fiber yarn which is tufted into the PVC backing.

Transport to the building site



Parameter	Unit (per FU)
Vehicle type	[1]
Distance	150 km
Capacity utilization (including empty returns)	50%
Bulk density of transported products	Not applicable

[1] = Ecoinvent truck: Transport, freight, lorry, unspecified {RER}| market for transport, freight, lorry, unspecified | Cut-off rule

Installation of the product in the building



Parameter	Unit (per FU)
Ancillary materials for installation	Not applicable
Water use	Not applicable
Other resource use	Not applicable
Quantitative description of energy type (regional mix) and consumption during the installation	Not applicable
process	тот арріїсавіє
Waste materials on the building site before waste processing, generated by the product's	0,017 kg
installation (specified by type): packaging material, LDPE foil	0,017 kg
Output materials (specified by type) as result of waste processing at the building site, e.g. of	[1]
collection for recycling, for energy recovery, disposal (specified by route)	
Direct emissions to ambient air, soil and water	Not applicable

[1] = Incineration of LDPE packaging including transport to waste incineration (100 km by truck).







Use stage related to the building fabric



Parameter	Unit (per FU)
Cleaning and maintenance process	Vacuum cleaning
Cleaning and maintenance cycle	Twice per week
Ancillary materials for cleaning and maintenance, e.g. cleaning agent, waxes or polishes,	Not applicable
(specify materials)	пот арріїсавіе
Waste material resulting from cleaning and maintenance (specify materials)	Not applicable
Net fresh water consumption during cleaning maintenance	Not applicable
Energy input during cleaning and maintenance, e.g. vacuum cleaning or rotary machine,	Electricity assuming 1 kW and
energy carrier type e.g. electricity, and amount, if applicable and relevant	5s/m2

Reference service life



Parameter	Unit (per FU)		
	Floor mats have an expected		
Reference service life	lifespan of an estimated 5 –		
	10 years.		
Declared product properties (at the gate) and finishes, etc., e.g. use class in accordance with	use class 31		
EN ISO 10874	use class 31		
Design application parameters (if instructed by the manufacturer), including the referenced to	Not applicable		
the appropriate practices and application codes	Пот арріїсавіе		
An assumed quality of work, when installed in accordance with the manufacturer's instructions	Not applicable		
Indoor environment, e.g. temperature, moisture, chemical exposure	Not applicable		
Usage conditions, e.g. frequency of use, mechanical exposure	Not applicable		









DECLARATION OF SVHC

No substances that are listed in the latest "Candidate List of Substances of Very High Concern for authorisation" are included in the product that exceed the limit for registration.



REFERENCES

- •EN 15804:2012+A1:2013 en. Sustainability of construction works Environmental product declarations Core rules for the product category of construction products. 1 November 2013.
- •NBN EN 16810:2017 Resilient, textile and laminate floor coverings Environmental product declarations Product category rules. May 2017
- •Stichting Nationale Milieudatabase. Bepalingsmethode Milieuprestatie Bouwwerken. Versie 1.0 (juli 2020).
- •ISO 14040:2006. Environmental management Life cycle assessment Principles and framework. 2006.
- •ISO 14044:2006. Environmental management Life cycle assessment Requirements and guidelines. 2006.
- •ISO 21930:2017. Sustainability in buildings and civil engineering works Core rules for environmental product declarations of construction products and services. 2017.
- ISO 14025:2006. Environmental labels and declarations Type III environmental declarations Principles and procedures. 2006.
- •EPD Di isononyl phthalate (DINP), ECPI, January 2015
- •SGS INTRON report: A127840/R20210541, June 2022



REMARKS

None

